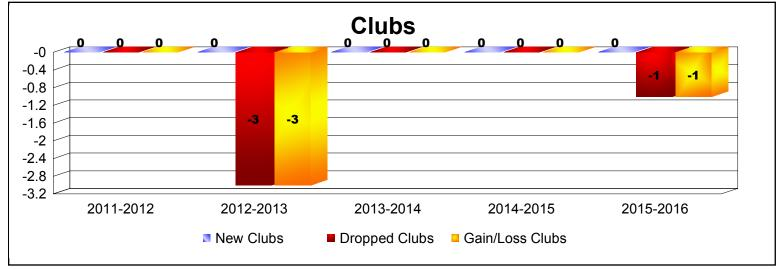
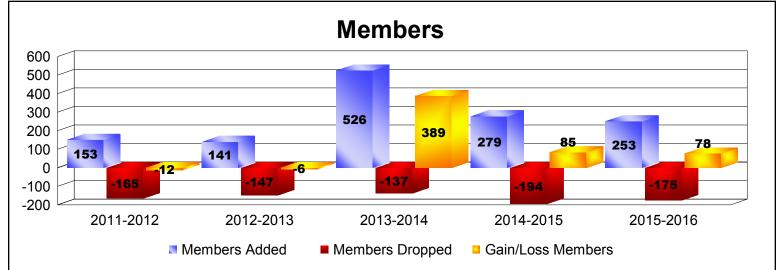
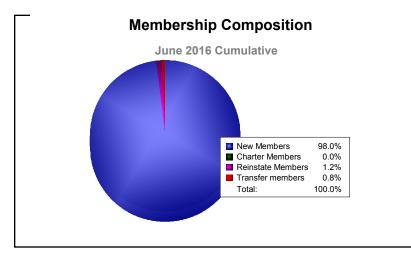
District 332 D

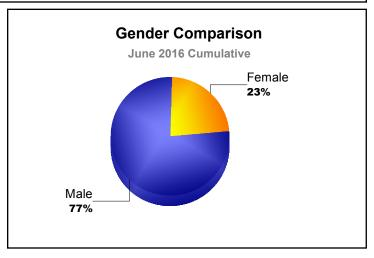
As of June 2016 Cumulative

Year	New Clubs	Dropped Clubs	Gain/ Loss Clubs	New Members	Charter Members	Reinstate Members	Transfer Members	Total Member Added	Total Members Dropped	Gain/ Loss Members
2011-2012	0	0	0	148	0	1	4	153	-165	-12
2012-2013	0	-3	-3	135	0	1	5	141	-147	-6
2013-2014	0	0	0	521	0	3	2	526	-137	389
2014-2015	0	0	0	272	0	2	5	279	-194	85
2015-2016	0	-1	-1	248	0	3	2	253	-175	78
Average	0	-1	-1	265	0	2	4	270	-164	107









MBR0065 Page 1 of 1 9/15/2016 10:43:46AM